COLOUR SELECTION GUIDE

INFO@ARTISTICSKYLIGHT.COM WWW.ARTISTICSKYLIGHT.COM

ADDRESS: 255 REGINA RD., WOODBRIDGE, ON. TEL: 416-747-7233

REVISION: NO.





COLOUR SELECTION GUIDE

As Canada's Premier Skylight Manufacturer, we pride oursleves on providing you with the most comprehensive selection in daylighting products. Please consider this guide when selecting final framing finishes on your new skylight.

BASE COLOUR

Every skylight has a standard base colour which we call Mill Finish. Mill Finish is actually not a powder coating or anodizing but rather the bare colour of aluminum.



Why do we call it Mill Finish? Becuase the aluminum comes straight from the mill, no finishes in between. Along with it's natural colour comes any minor blemishes or marks. But don't worry, it still looks really sharp, we promise.

If Mill Finish isn't quite the colour you are looking for, use the selectors on the next pages to help guide you.

CUSTOM COLOURS

Most times we can get pretty close to the colour required with our options below. But in those times of exceptions, we can custom match almost any colour required. A paint sample will be required so we can get as close as possible.



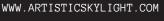













STANDARD COLOUR OPTIONS

POWDERCOATING



MATTE BLACK CODE: MAGIC BLACK

> On par with current trends, Matte Black is by far our most popular option. Simple, elegant, luxurious, timeless.



DARK GRAY
CODE: ANCIENT LAVA

A popular colour that fits well with almost any colour of roofing/alumi-num trim. This dark gray provides a medium gloss sheen.



COMMERCIAL BROWN
CODE: COMMERCIAL BROWN

Who says retro is dead? Popular since the 80's, Commercial Brown is still very much a great option to compliment any design feature.



FLAT WHITE CODE: SEASHELL WHITE

Extremely popular for the interior of skylights. Can be used in union with our Magic Black colour. Low gloss, matching most ceilings.

SOMETHING TO THINK ABOUT

OUR CHOICES OF POWDERCOATING COLOURS CAN BE APPLIED TO BOTH THE EXTERIOR AND INTERIOR OF YOUR SKYLIGHT. PERHAPS CHOOSE TWO COLOURS AND SEE WHAT HAPPENS. SOMETHING TO THINK ABOUT

OUR CHOICES OF ANODIZING COLOURS ARE APPLIED TO BOTH THE EXTERIOR AND INTERIOR OF YOUR SKYLIGHT. A CLEAN, LONG LASTING FINISH USED FOR ULTIMATE LONGEVITY OF YOUR SKYLIGHT.

STANDARD COLOUR OPTIONS

ANODIZING




CLEAR ANODIZED CODE: N/A

The standard for all anodizing, making it the most popular. Satin look reveals deep aluminum colour. Performance is the main purpose.



BRONZE ANODIZED CODE: N/A

A deep, rich, satin bronze colour that amplifies the look of any skylight. Inside and out.



BLACK ANODIZED CODE: N/A

Similiar to our Magic Black, Black Anodizing provides a high performance attribute along with its good looks

TO BE CONSIDERED

Anodizing is an electrochemical process that converts the metal surface into a decorative, durable, corrosion-resistant, anodic oxide finish. Aluminum is most commonly used for anodizing.*

Although visually appealing, the main purpose of it's usage is to extend the lifespan and aesthetic appearance of the aluminum metal exterior framing.

This method is preferred by most building professionals as it adds protection to your investment.

POWDERCOATING

MATTE BLACK

DARK GRAY









COMMERCIAL BROWN

FLAT WHITE









ANODIZING

CLEAR ANODIZED

BRONZE ANODIZED









BLACK ANODIZED





*ALL IMAGES ARE FOR REPRESENTATION
PURPOSES ONLY. ACTUAL COLOUR MAY
VARY SLIGHTLY BASED ON DIFFERENT
MATERIAL AND PAINT TYPES.

ASK US MORE.

ADDRESS\

255 REGINA RD. WOODBRIDGE, ON. L4L 8M3

CONTACT\

416.747.7233 416.747.6630 INFO@ARTISTICSKYLIGHT.COM

ONLINE\

WWW.ARTISTICSKYLIGHT.COM















